
South Indian River Water Control District

August 17, 2023 Budget Public Hearing Board of Supervisors Meeting



Attention:



- Tonight's meetings are a **Budget Public Hearing** and a **Board Meeting**.
- The items for discussion are numbered on the Agenda.
- Please use **your name** for the record when joining the meeting.
- On Zoom, everyone will be muted, and video turned off during the meeting.
- Landowners were requested to provide comments in writing and requests to speak prior to the meeting. The comments will be heard during the Landowners' Items, and you will be allowed 2 minutes on each item of the agenda you wish to speak about.
- If you did not notify the District prior to the meeting of your desire to speak, you will be muted for the entire meeting.
- Thank you for your patience!

1. Pledge of Allegiance





2. Budget Public Hearing



Budget Public Hearing August 17, 2023



Presented by Charles Haas District Treasurer

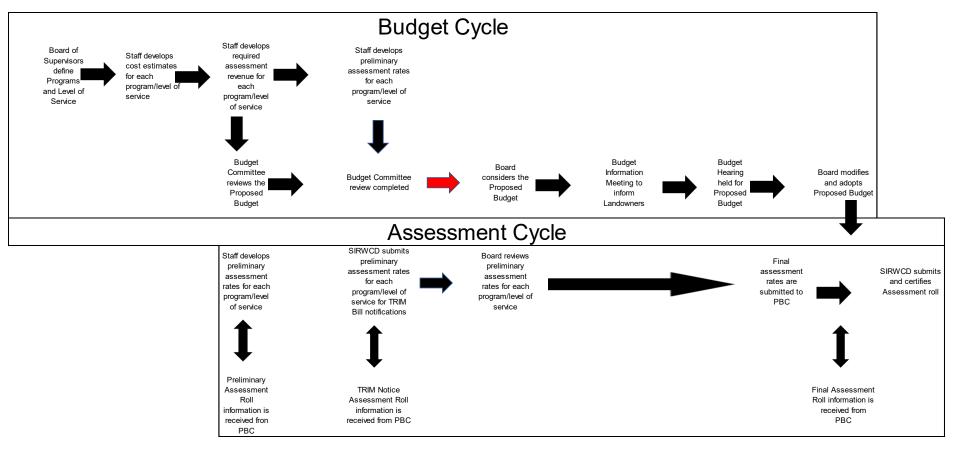




South Indian River Water Control District Proposed 2023-2024 Budget



Budget Process Illustrated



SIRWCD submits and certifies Assessment roll



Proposed Budget 2023/2024 - Highlights

Internal Service Funds

Distributable costs increased by \$75,100 (Included in the budgets below)

Special Revenue Funds (Water Control, Road Maintenance) & Capital Projects Funds

• Jupiter Farms

No change in assessments

- Palm Beach Country Estates No change in assessments
- Egret Landing, Jupiter Commerce Park No change in assessments

Debt Service Funds

No change in assessments except Palm Beach Country Estates Hookup Financing assessments decreased by \$98,000



Summary of Budgeted Assessments

		22/2023	2023/2024 Proposed		Net Change		
	Budget Budget				Amount	Percent	
South Indian River Water Control District Ongoing Programs: Community Wide Programs							
Assessments Impacting Palm Beach Country Estates							
East Basin-Water Control Maintenance - Per Acre	\$	461,600	\$	461,600	\$-	0.0%	
Palm Beach Country Estates Road Maintenance - Per Parcel		270,000		270,000	-	0.0%	
Palm Beach Country Estates Park Maintenance - Per Parcel		22,000		22,000	-	0.0%	
Water Control Improvements - Per Acre		110,800		110,800	-		
2015 Palm Beach Country Estates Water Distribution System Bonds - Per Parcel		973,000		973,000		0.0%	



Summary of Budgeted Assessments (2) (Excluding Landowner Initiated-Debt)

)22/2023 Budget	2023/2024 Proposed Budget		Net Change	
	Judget			Amount	Percent
South Indian River Water Control District Onoing Programs: Community Wide Programs					
Assessments Impacting Jupiter Farms					
West Basin Water Control-Maintenance - Per Acre	\$ 1,635,000	\$	1,635,000	-	0.0%
Water Control Projects-West Side - Per Acre	89,500		89,500	-	0.0%
JF Road Maintenance - Per Parcel	1,025,000		1,025,000	-	0.0%



Summary of Budgeted Assessments (3) (Excluding Landowner Initiated-Debt)

	2022/2023	2023/2024 Proposed	Net Change		
	Budget	Budget	Amount	Percent	
SIRWCD Ongoing Programs:					
Community Wide Programs					
Assessments Impacting Egret Landing			-		
East Basin-Water Control Maintenance - Per Acre	46,100	46,100	-	0.0	
Assessments Impacting Jupiter Commerce Park					
East Basin-Water Control Maintenance - Per Acre	32,300	32,300	-	0.0	
Total All SIRWCD Ongoing Programs	\$ 4,665,300	\$ 4,665,300			



Summary of Budgeted Assessments (Landowner-Initiated Debt)

	2022/2023	2023/2024	Net C	hange
	Budget	Proposed Budget	Amount	Percent
Road Assessment Programs				
2007 Road Improvement Note- Series A - Per Parcel	197,340	197,340	-	0.0%
2007 Road Improvement Note- Series B - Per Parcel	13,570	13,570	-	0.0%
2007 Road Improvement Note- Series C - Per Parcel	19,090	19,090	-	0.0%
2011 16A POI Road Improvement Note - Per Parcel	35,000	35,000	-	0.0%
2011 16B POI Road Improvement Note - Per Parcel	140,000	140,000	-	0.0%
2013 17TH POI Road Improvements-Series A - Per Parcel	12,640	12,640	-	0.0%
2013 17TH POI Road Improvements-Series B - Per Parcel	66,360	66,360	-	0.0%
2016 18TH POI Road Improvements - Per Parcel	188,000	188,000	-	0.0%
2018 19th POI Debt Assessments - Per Parcel(1)	141,500	141,500	-	0.0%
Voluntary Assessment Programs	-	-	-	
2009 Hookup Financing Note - 3/4" Meter - Per Parcel	195,700	104,380	(91,320)	-87.5%
2009 Hookup Financing Note - 1" Meter - Per Parcel	14,300	7,600	(6,700)	-88.2%
Total All South Indian River Water Control District Programs	5,688,800	5,590,780	(98,020)	-1.8%
Town Of Jupiter Hookup Financing	89,200	88,810		
Total All Programs	5,778,000	5,679,590		
(1)ERU Parcels				

3. Landowners' Comments



Landowners' Comments

4. Adjourn









Board of Supervisors Meeting August 17, 2023 Call to Order



A. Approval of the Minutes of the Previous Meeting

B. Approval of Warrant List

Board Discussion Motion from the Board





Landowners' Comments

4. Public Information Report





Presented by Donna J. DeNinno Public Information Officer



Policies and Procedures Manual

- Revisions to Chapters 7 and 8 and the Appendix were reviewed by the committee and comments/changes have been incorporated into the manual
- Legal is reviewing additional comments on wastewater and elections
- Engineering is working on general driveway culvert permit specifications
- Additions to the definitions section are being considered
- The document is being formatted for accessibility and now includes an interactive Table of Contents

5. Treasurer's Report





Presented by Charles Haas District Treasurer



A. Consideration of a Resolution Adopting the 2023-2024 Budget

B. Election of Uniform Method of Collection of Non-Ad Valorem Assessments for Fiscal Year 2023-2024

Board Discussion

Motion from the Board

6. Manager of Operations Report





Presented by Mike Dillon Manager of Operations





Resealing of Margaret Berman Park Parking Area



7. Engineer's Report





Presented by Karen D. Brandon, PE District Engineer

7. Engineer's Report (2)



A. Canal C Project Update

• The Engineer is finalizing the contract documents to advertise the project for soliciting bids after Labor Day weekend.

7. Engineer's Report (3)

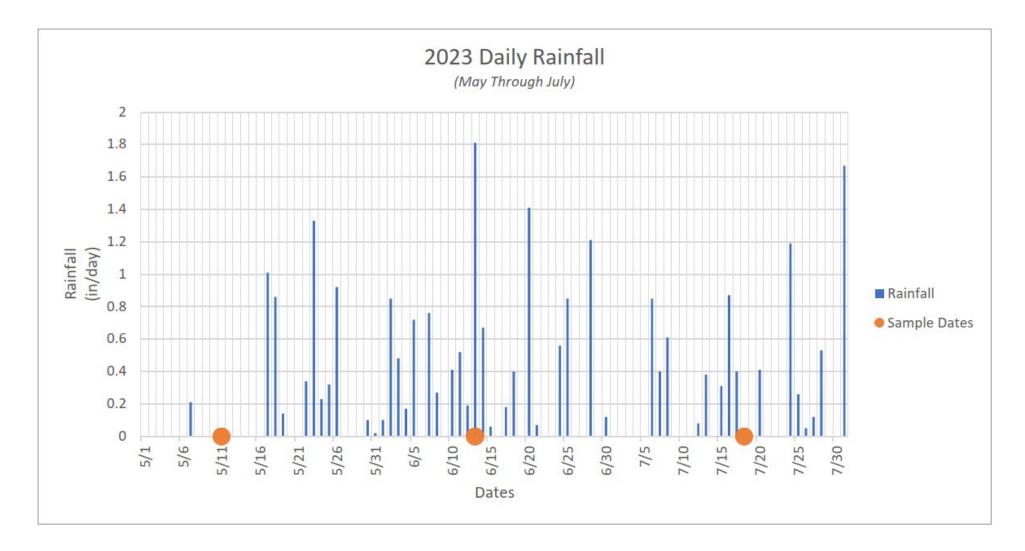


B. Water Quality Monitoring

	Table 1 - E. Coli and Fecal Coliform Results											
Sample Testing Locations												
	SW-9 SW-10 SW-A SW-C SW-D SW									SW-Е		
Sample Dates	E.Coli	Fecal Coliform	E.Coli	Fecal Coliform	E.Coli	Fecal Coliform	E.Coli	Fecal Coliform	E.Coli	Fecal Coliform	E.Coli	Fecal Coliform
5/10/2023	84	90	383	200	N/A	N/A	41	20	86	55	4.22	52
6/14/2023	131	50	295	300	85	60	86	240	63	120	3.03	86
7/20/2023	34.1	170	228	No Result	10	30	6.3	50	5.2	30	5.44	9.8

7. Engineer's Report (4)





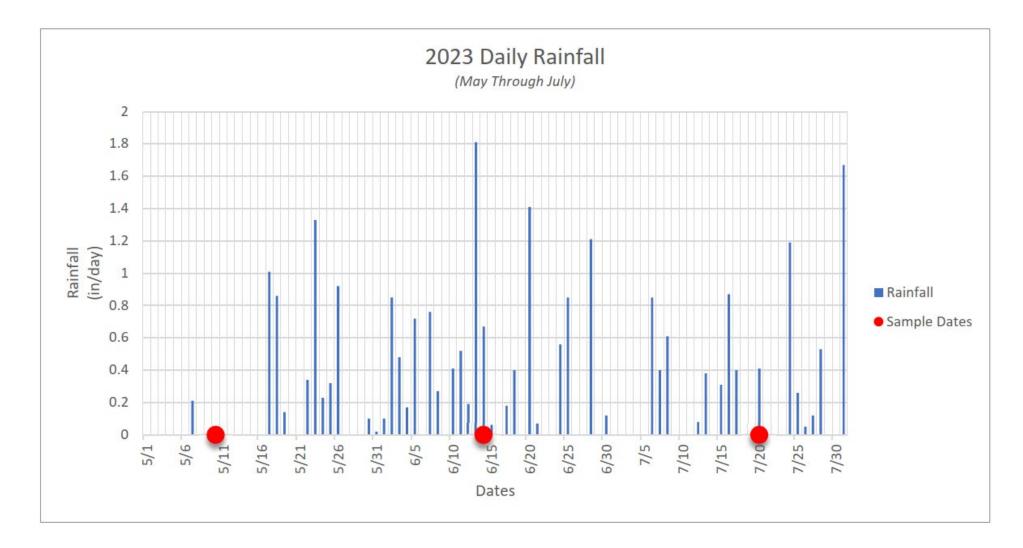
7. Engineer's Report (5)



	Table 2 - E. Coli and Fecal Coliform Results													
	Sample Testing Locations													
	SW-1-2 SW-3 S				SW-4 SW-5 SW-			W-14	S	W-18	S	SW-92		
Sample Dates	E.Coli	Fecal Coliform	E.Coli	Fecal Coliform	E.Coli	Fecal Coliform	E.Coli	Fecal Coliform	E.Coli	Fecal Coliform	E.Coli	Fecal Coliform	E.Coli	Fecal Coliform
5/11/2023	122	70	158	130	95	100	933	120	744	50	10U	3	10U	5
6/13/2023	122	60	399	240	441	385	1260	1000	231	150	10	21	31	22
7/18/2023	775	30	132	35	121	50	148	40	175	40	10U	10	171	7

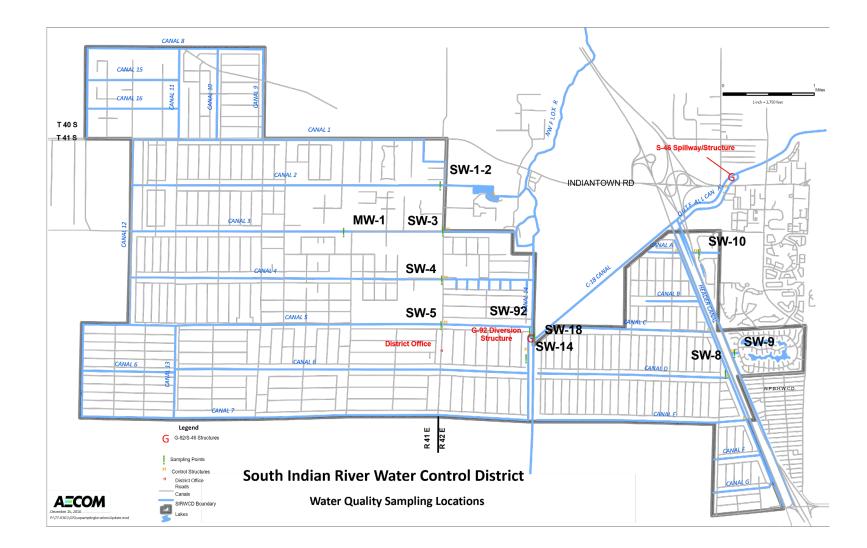
7. Engineer's Report (6)





7. Engineer's Report (7)





7. Engineer's Report (8)



C. 20th Plan of Improvements

- The surveyor has been delayed getting his required information to AECOM because of his workload.
- While waiting on the survey, other plans such as the cover page, typical details, and notes have been prepared.



D. Palm Beach Country Estates Drainage Study

• The surveyor has been delayed getting his required information to AECOM because of his workload

8. Attorney's Report





Presented by William G. Capko and Seth Behn District Attorneys



9. Old Business



10. New Business



11. Adjourn





Aerial of the District



